MANUALLY ACTUATED VALVES SERIES MVHC WITH TWIST LEVER






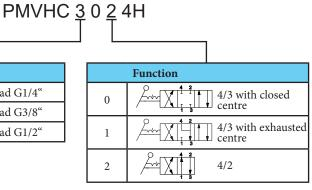
Valves are available with functions 4/2 and 4/3 with centre closed and exhausted position, with detent positions.

This valve series contains rubber gaskets.

| Series | MVHC 200 | MVHC 300 | MVHC 400 | | | |
|------------------------|-------------------------------|-----------|-----------|--|--|--|
| Ports | G1/4" | G3/8" | G1/2" | | | |
| Flow capacity [Nl/min] | 410 | 1100 | 3000 | | | |
| Working pressure [MPa] | 0 to 0.99 | 0 to 0.99 | 0 to 0.99 | | | |
| Weight [kg] | 0.280 | 0.420 | 1.100 | | | |
| Temperature range [°C] | ambient temperature -5 to +60 | | | | | |

Order codes - valves

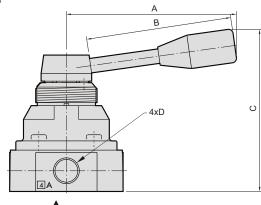


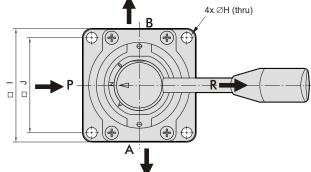


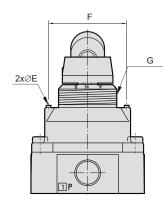
- mounting nut

| Series | Order codes |
|--------|-------------|
| 200 | PMVHC2M |
| 300 | PMVHC3M |
| 400 | PMVHC4M |

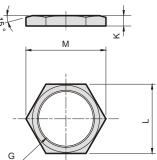
Dimensions







Mounting nut (to be ordered separately)



| Series | A | B | С | D | E | F | G | Н | Ι | J | K | L | Μ |
|--------|-----|----|-----|-------|---|----|---------|-----|-----|----|---|----|----|
| 200 | 103 | | 88 | G1/4" | 3 | 40 | M33x1.5 | 5.5 | 62 | 49 | 6 | 41 | 46 |
| 300 | 111 | 95 | 106 | G3/8" | 3 | 51 | M40x1.5 | 7 | 74 | 62 | 6 | 50 | 57 |
| 400 | 111 | 95 | 124 | G1/2" | 3 | 64 | M50x1.5 | 6.5 | 102 | 88 | 8 | 55 | 63 |